
ONLINE APPLICATION SUBMISSION PROCEDURE

Application for Diesel Generator/ Solar Power/ Wind Power & Other Renewable Energy Sources Energisation under Regulation 32 of CEA 2010

1. Applicant sign-in (login) to RajSSO (https://sso.rajasthan.gov.in) portal using his/ her SSOID as shown in figure below.

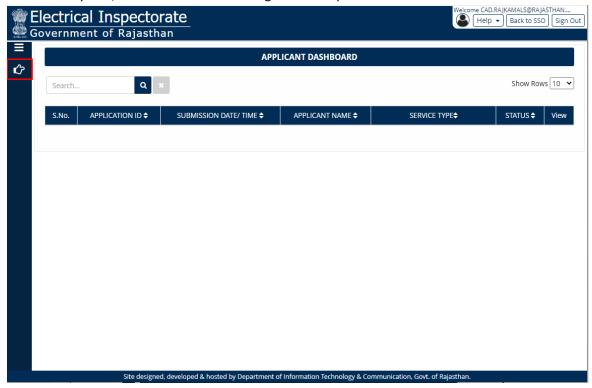


2. After successful sign-in (login), applicant selects "ELECTRICAL DEPARTMENT" from the available list of applications as shown in figure below.

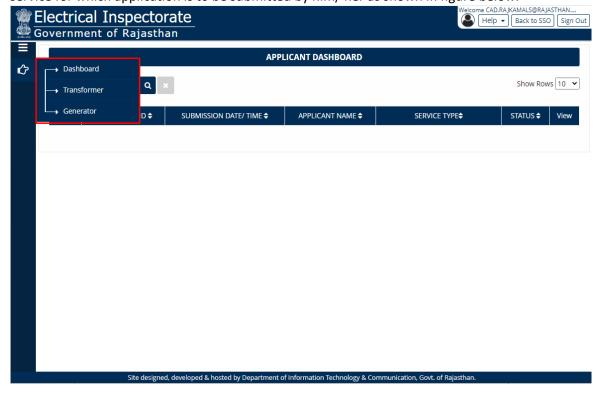




3. Applicant will see the following interface i.e. APPLICANT DASHBOARD where all the applications submitted by him/ her would be listed along with their present status.

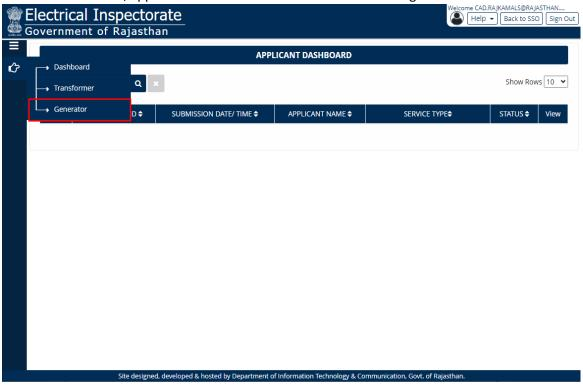


4. Applicant clicks on "SERVICES" on the left side on the menu-bar and then selects the appropriate service for which application is to be submitted by him/ her as shown in figure below.

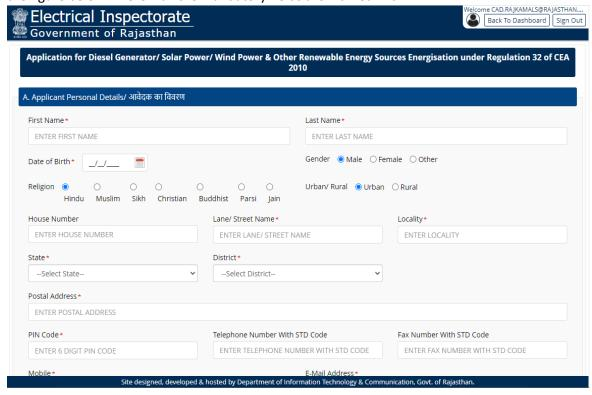




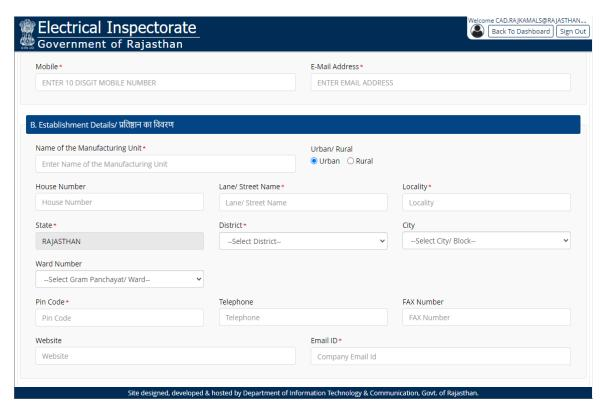
For this user manual, applicant will select "Generator" as shown in figure below.

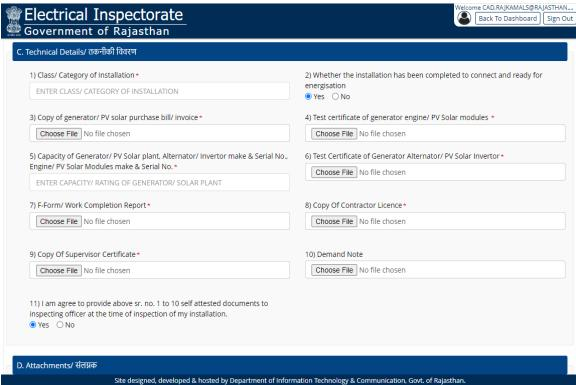


5. Applicant is presented with the self-explanatory and user-friendly Application Form as shown in the figure below wherein all the mandatory fields are marked with *.

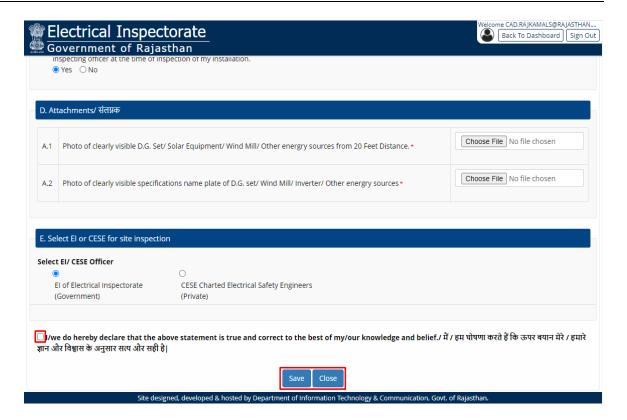




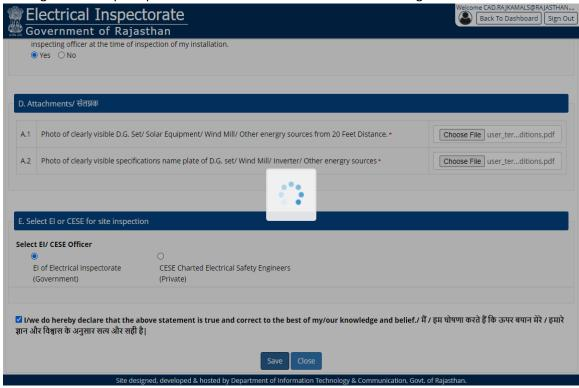








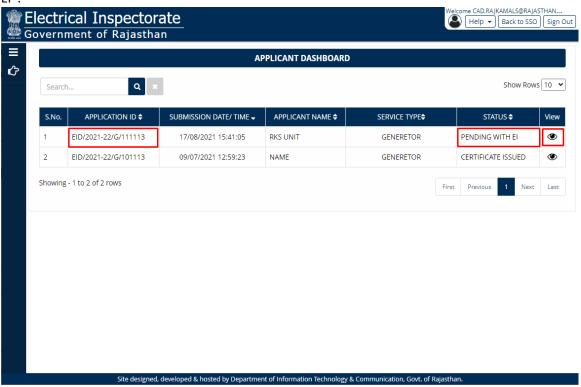
After filling all the mandatory inputs, uploading the required supporting documents (attachments) as shown above, applicant clicks the Save button to submit the application and waiting window is prompted to confirm the submission as shown in figure below.



6. After application is submitted as shown in the figure below. In addition to this, system also sends a confirmation message to the applicant using SMS/ Email which applicant can use for future reference.



7. After that, system redirects the applicant back to APPLICANT DASHBOARD wherein he/ she can now see the application submitted by him/ her along with its current status as "PENDING WITH EI".



<u>Note</u>: - Applicant can click on the VIEW button (eye symbol on the right side) to see the application and other proceeding details till its disposal by EI. The system also notifies the applicant in real-time using SMS and EMAIL about every action performed by any government officer on his/her application.

Thank You


ONLINE APPLICATION DISPOSAL PROCEDURE

Application for Diesel Generator/ Solar Power/ Wind Power & Other Renewable Energy Sources Energisation under Regulation 32 of CEA 2010

1. Designated Officer (ELECTRICAL INSPECTOR (EI)) sign-in (login) to RajSSO (https://sso.rajasthan.gov.in) portal using his/ her SSOID as shown in figure below.

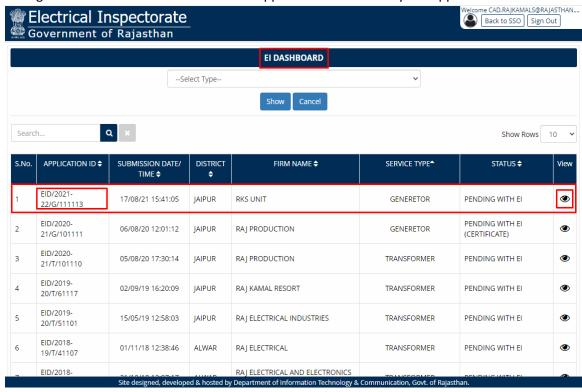


2. After successful sign-in (login), officer selects "ELECTRICAL INSPECTORATE" from the available list of applications as shown in figure below.

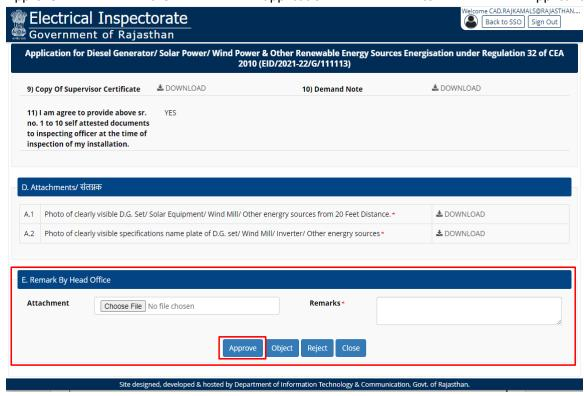




3. Officer will see the following interface i.e. "DASHBOARD EI" where all the applications pending for his/ her disposal would be listed. Officer clicks on the VIEW button (eye symbol) as highlighted in the figure below to access and review the application submitted by the applicant.

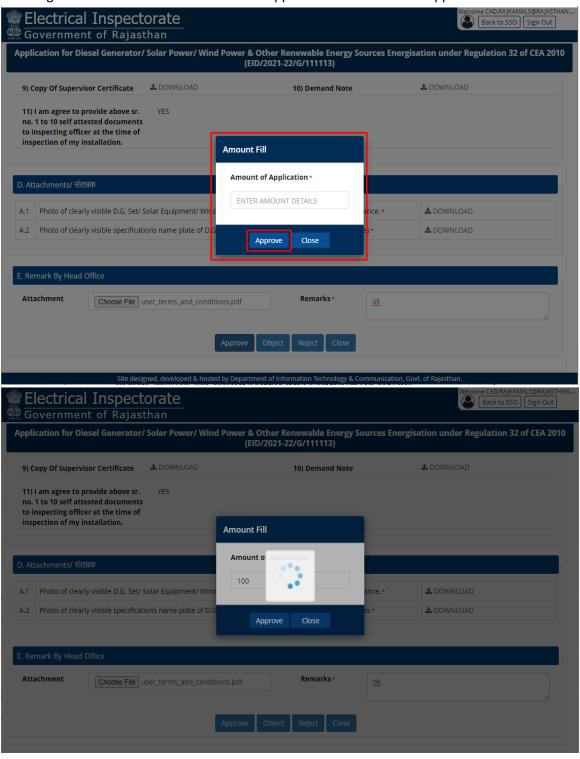


4. Officer thoroughly reviews the Application including supporting documents and if all OK then Approve the application to Applicant

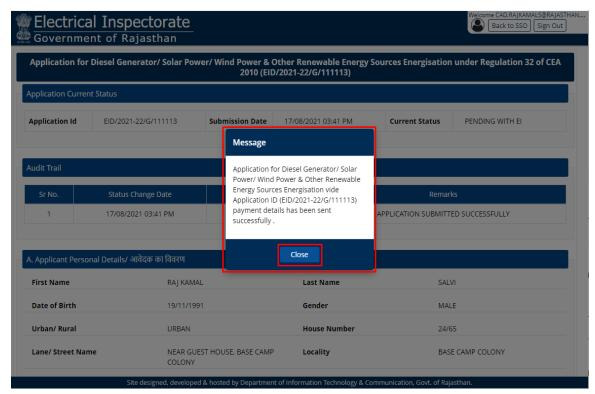




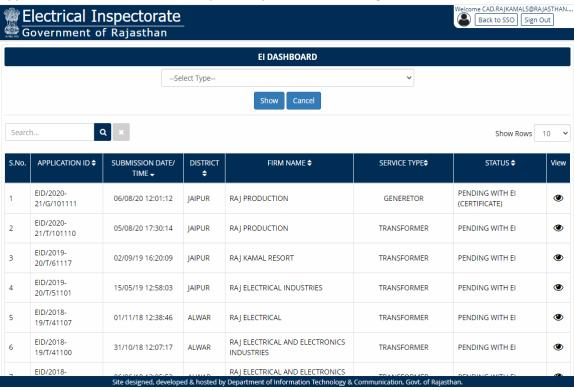
5. Upon clicking the "Approved" button, system presents a Payment message to the EI as highlighted in the figure below. EI can fill the amount of Application and Click the "Approve" button



6. After Clicking the "Approve" button, application is forwarded to Applicant for payment and a confirmation message is presented to the EI as highlighted in the figure below. Application status is now updated as "PENDING WITH APPLICANT (PAYMENT)". Also, applicant is notified of this event through SMS and Email.

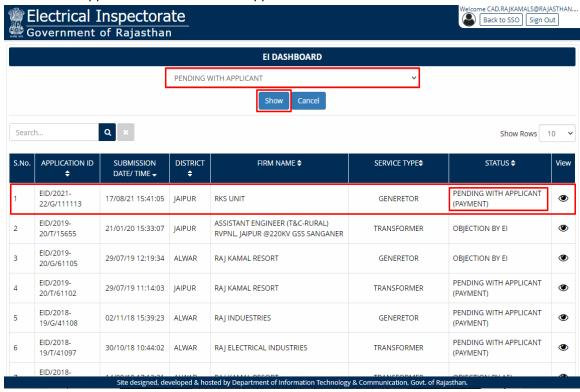


7. Application is removed from the EI pendency as shown in the figure below.

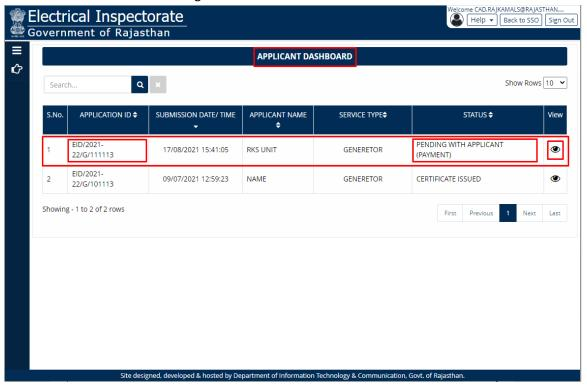




8. El can select the status "PENDING WITH APPLICANT" as highlighted in the figure below to verify whether the application is forwarded to Applicant.

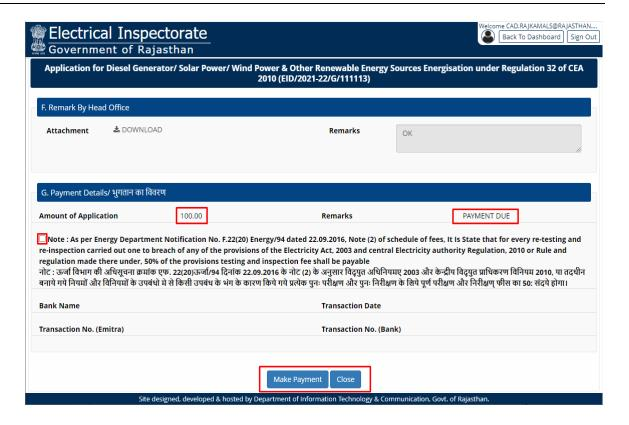


9. Similarly, Applicant log-in to the application and is presented with his/ her dashboard "APPLICANT DASHBOARD" as shown in the figure below.



10. Applicant can pay the payment by clicking the "Make Payment" button

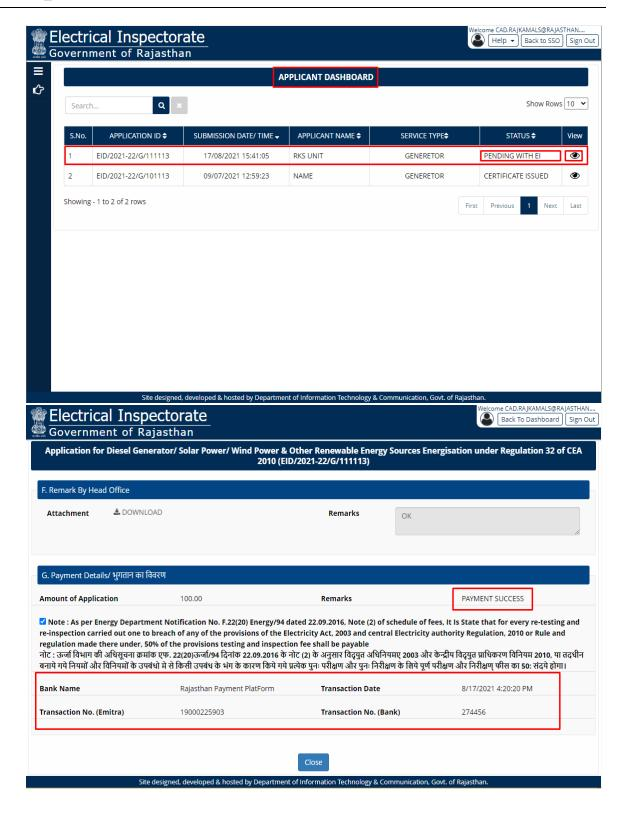






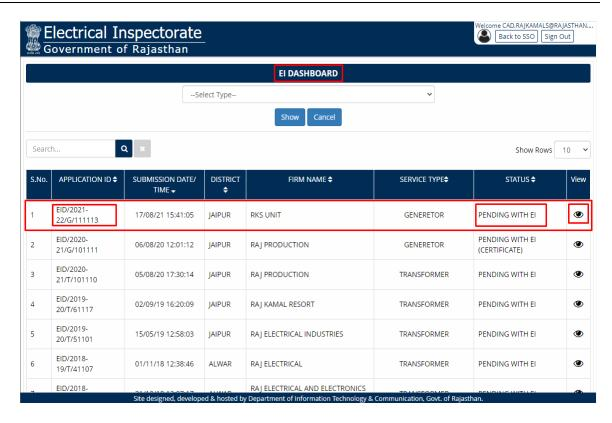
11. After Successful payment the status is change to "PENDING WITH EI"

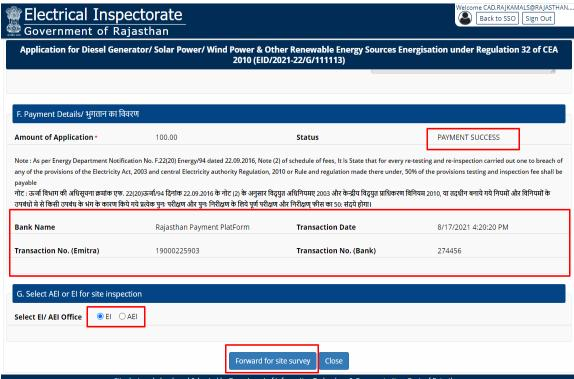




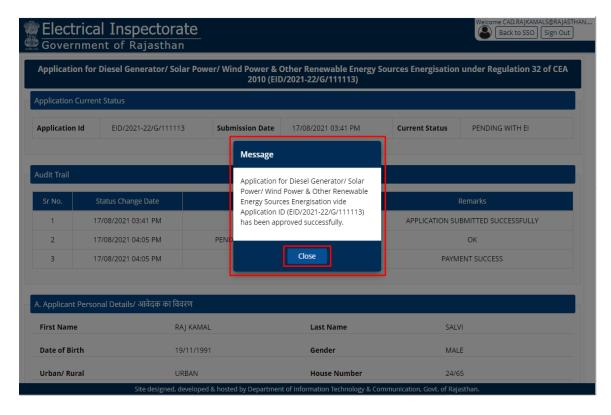
12. Again login by the EI OFFICER.

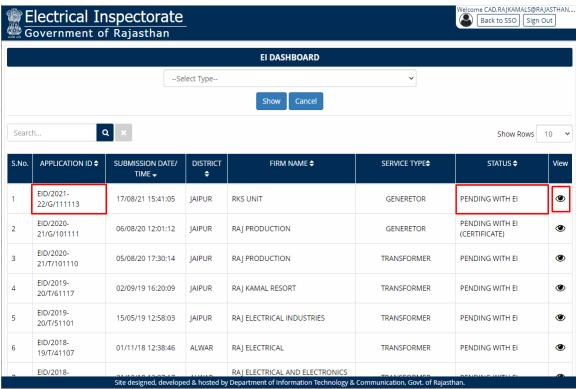




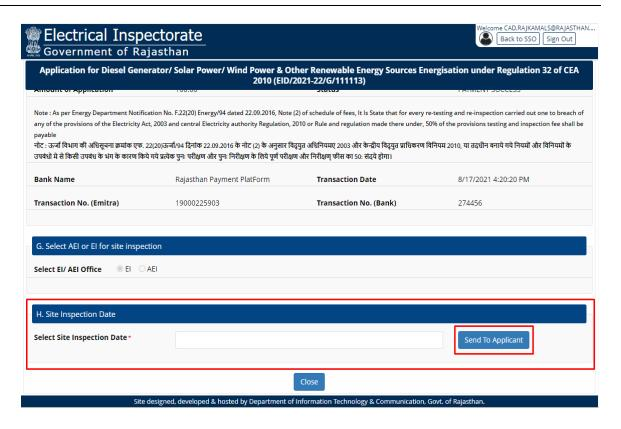


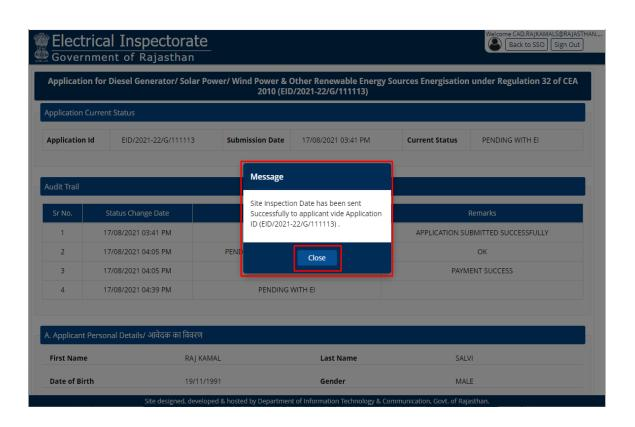




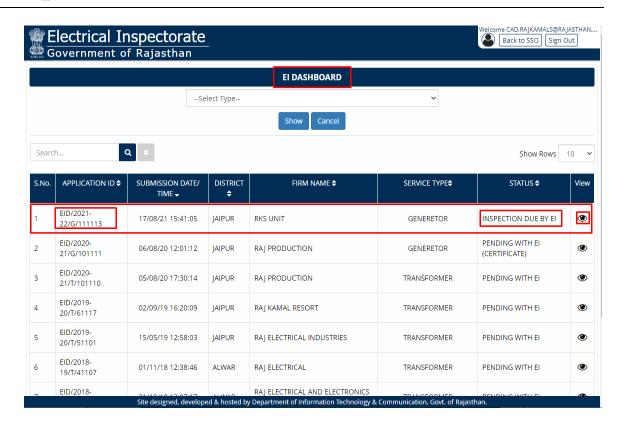


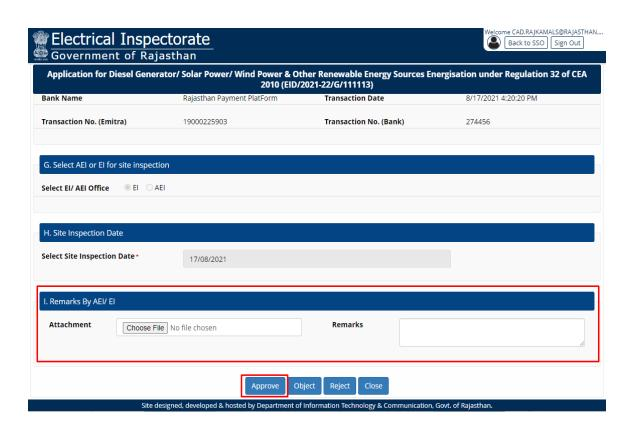




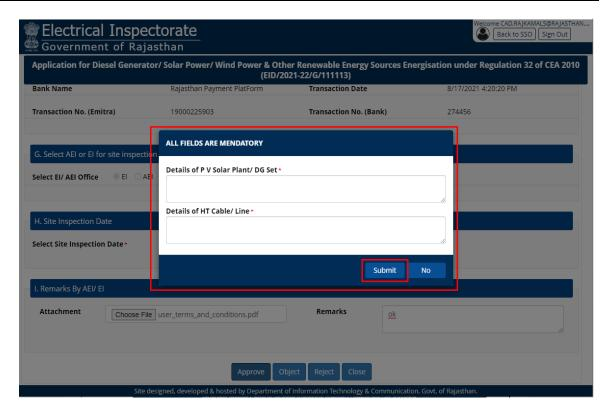


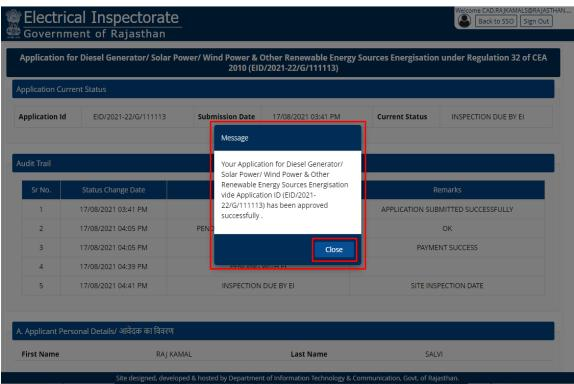




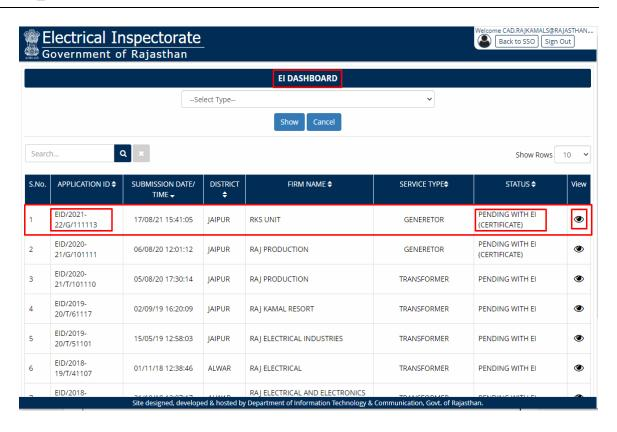


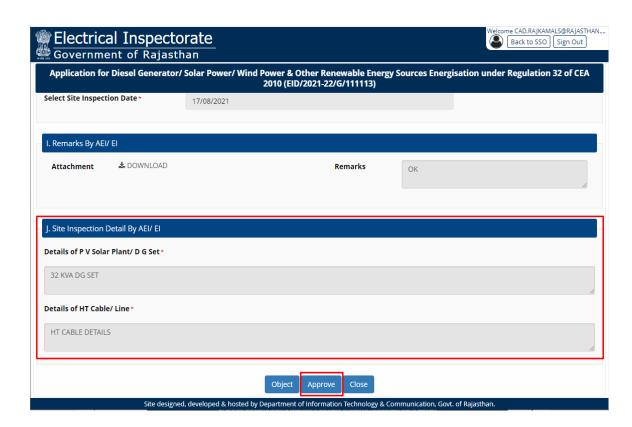






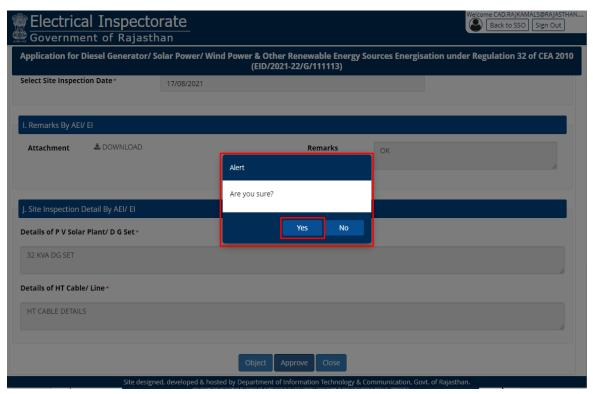




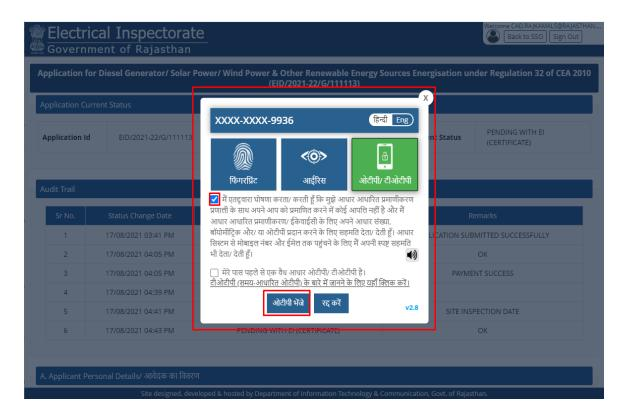


13. If found appropriate, EI clicks the "Approve" button as shown below to issue the digitally signed for Generator.





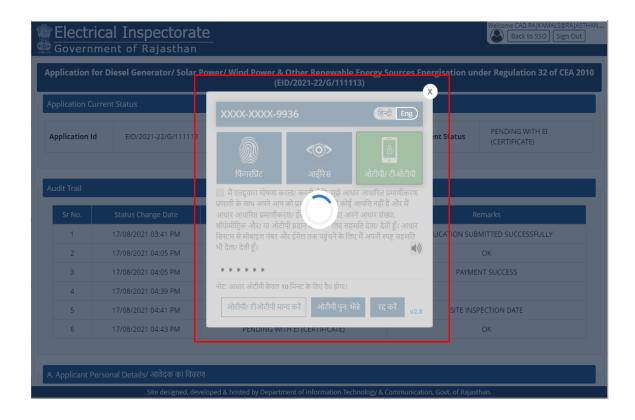
14. EI OFFICER is re-directed to the AADHAAR AUTHENTICATION (OTP) window as shown below wherein system obtains the consent of EI for AADHAAR AUTHENTICATION (OTP based) by clicking the first checkbox (ticking) and then EI clicks the "SEND OTP" button as shown below to receive the OTP from UIDAI on his/ her AADHAAR registered mobile number.





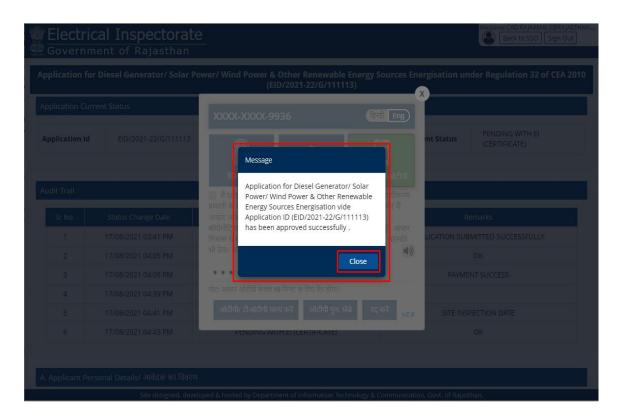


15. El enters the OTP received from UIDAI on his/ her registered mobile number and then clicks on the "VERIFY OTP" button as shown in the figure below.

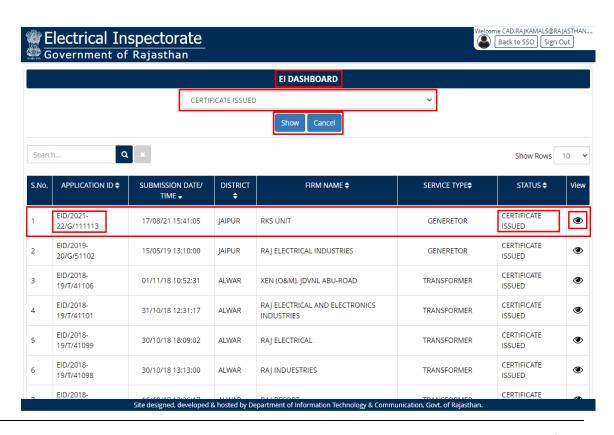




16. Once the OTP is successfully validated with UIDAI, digitally signed PERMISSION LETTER (CERTIFICATE) is generated and issued by the system and a confirmation message is shown to EI as highlighted in the figure below. Applicant is notified of this event through SMS and Email.



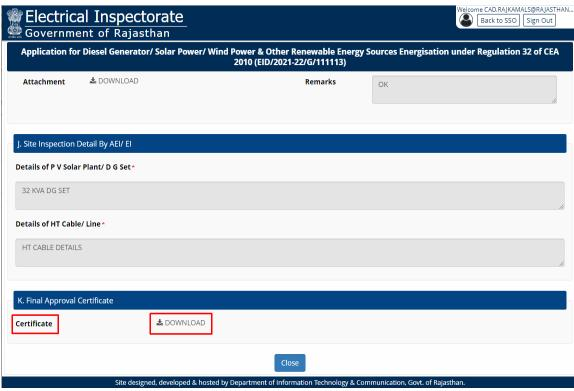
17. Application status is now updated as "CERTIFICATE ISSUED" as highlighted in the figure below.





18. El and other stakeholders can now open (VIEW) the respective application and scroll down to see the digitally signed certificate/ letter issued by the system to the applicant.









GOVERNMENT OF RAJASTHAN OFFICE OF THE ELECTRICAL INSPECTORATE



Certificate Ref. No: EID/2021-22/G/111113

Date: 17/08/2021

RKS UNIT, STREET,LOCALITY 2,WARD NO-17,CHAKSU, JAIPUR.

Subject: Grant of permission under regulation 32 of CEA (Measures relating of safety and electric supply). Regulation 2010 for energisation of installation.

Reference: Inspection carried out by Electrical Inspector RAJASTHAN, IN on date 17/08/2021.

The permission for energisation of Installation show below is hereby accorded under Regulation 32 of CEA Regulation 2010. The Inspection Fees Rs 100.00 /- has been deposited by consumer vide the online payment in favour of Senior Electrical Inspector, Jaipur. This permission is valid up to MARCH 2026.

The address having following installation:-1) Details of P V Solar Plant/ DG Set 32 KVA DG SET 2) Details of HT Cable/ Line HT CABLE DETAILS

No change, addition, alteration, replacement or shifting etc. in the H.T installation is permitted under the above Regulation without prior permission of Electrical Inspectorate. In the event of any violation, this permission is deemed to be cancelled.



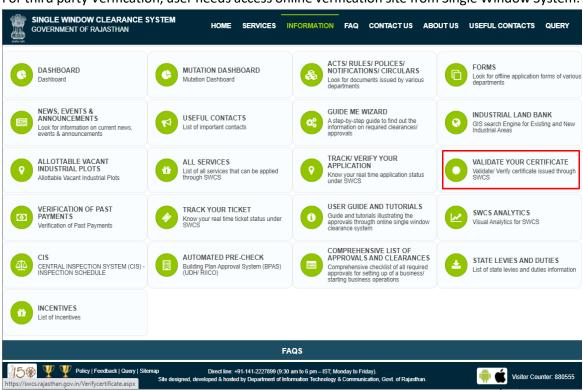
Digitally Signed by Raj Kamal Salvi Designation : SENIOR SOFTWARE OFTWARE DEVĚLOPER Date: 2021.08.17,16 51:32 IST

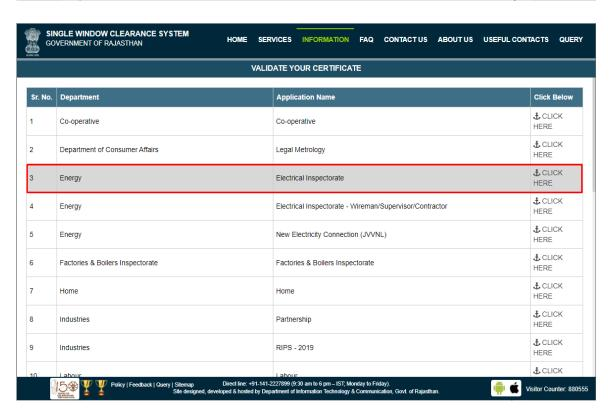
Reason: Approved Location: Rajasthan, IN

Note: This is a digitally signed certificate and does not required any physical signature. Also, this certificate can be validated using QR Code or online at http://swcs.rajasthan.gov.in/Verifycertificate.aspx

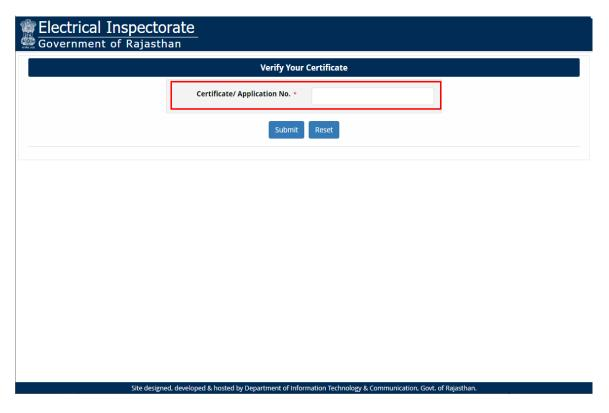
Third Party Verification

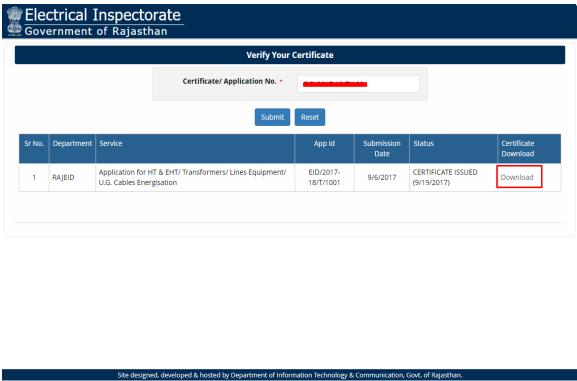
For third party Verification, user needs access online verification site from Single Window System.















GOVERNMENT OF RAJASTHAN OFFICE OF THE ELECTRICAL INSPECTORATE



Date: 17/08/2021

Certificate Ref. No: EID/2021-22/G/111113

RKS UNIT, STREET,LOCALITY 2,WARD NO-17,CHAKSU, JAIPUR.

Subject: Grant of permission under regulation 32 of CEA (Measures relating of safety and electric supply).Regulation 2010 for energisation of installation.

Reference: Inspection carried out by Electrical Inspector RAJASTHAN, IN on date 17/08/2021.

The permission for energisation of Installation show below is hereby accorded under Regulation 32 of CEA Regulation 2010. The Inspection Fees Rs 100.00 /- has been deposited by consumer vide the online payment in favour of Senior Electrical Inspector, Jaipur. This permission is valid up to MARCH 2026.

The address having following installation:1) Details of P V Solar Plant/ DG Set 32 KVA DG SET
2) Details of HT Cable/ Line HT CABLE DETAILS

No change, addition, alteration, replacement or shifting etc. in the H.T installation is permitted under the above Regulation without prior permission of Electrical Inspectorate. In the event of any violation, this permission is deemed to be cancelled.



Digitally Signed by Raj Ramal Salvi Designation: SENIOR SOFTWARE DEVELOPER Date: 2021.08.17-16:51:32 IST Reason: Approved Location: Rajasthan, IN

Note: This is a digitally signed certificate and does not required any physical signature. Also, this certificate can be validated using QR Code or online at http://swcs.rajasthan.gov.in/Verifycertificate.aspx

THANK YOU